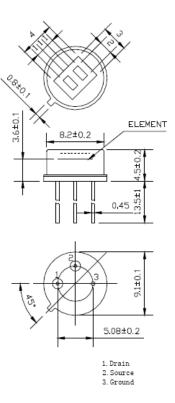
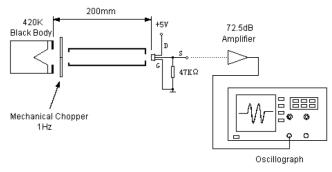
# **D203S Standard specifications and dimensions**

Recommended Model	D203S
Encapsulation Type	TO-5
IR Receiving Electrode	2×1mm, 2 elements
Window Size	4×3mm
Spectral Response	5-14μm
Transmittance	≥75%
Signal Output [Vp-p]	≥3500mV
Sensitivity	≥3300V/W
Detectivity (D*)	$\geq 1.4 \times 108 \text{ cmHz}_{1/2}/\text{W}$
Noise[Vp-p]	<70mV
Output Balance	<10%
Offset Voltage	0.3-1.2V
Supply Voltage	3-15V
Operating Temp.	-30-70°C
Storage Temp.	-40-80°C
Field of View Equivalent Circuit	138° 125°  X-X Y-Y
Equivalent Circuit	PUT PUT element

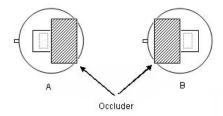


### **D203S Test Method**



## **D203S** Test conditions

◆ Ambient temperature 25°C → Black-body temperature 420K(147°C) → Modulating frequency 1 Hz, 0.3-3.5Hz △f, ◆ 72.5 dB Amplifier



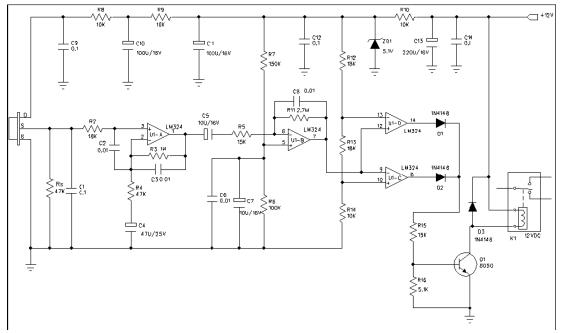
The sensitivity balance of dual element sensor is calculated through testing the sensitivity (single signal output voltage) of each element and using the following formula:

Balance =  $|V_A-V_B|/(V_A+V_B) \times 100\%$ 

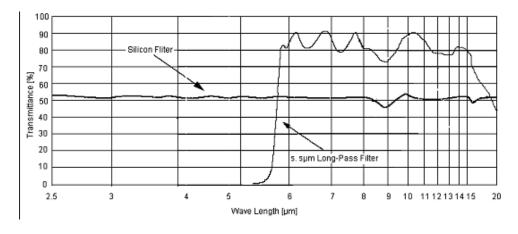
 $V_A = Sensitivity of side A ( mVp-p )$ 

 $V_B$  = Sensitivity of side B ( mVp-p )

# **D203S Typical Application**



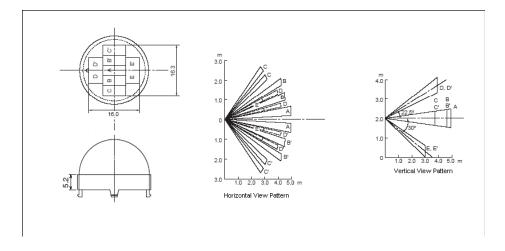
## **D203S Spectral Response of Window Materials**

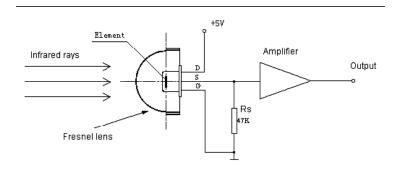


### Notice:

The above curve is the typical figure of  $5.5 \,\mu$  m pass IR filter, the curve is the average value of IR transmittance, the window's substrate is vacuum-coated with semiconductor material.

### **D203S Fresnel Lens for Human Body Detection**





### **D203S Directions for Use**

- Pay attention to the mounting direction of the sensor's element and the size of element ichnography. Combining with focus of Fresnel lens can achieve a optimal optics design.
- The ex-factory parameter of sensor is gained by testing in the condition of standard Black Body and the relevant circuit after one minute steadying-time.
- The detecting distance of sensor is a multidimensional function, consisting of ambient temperature, temperature of moving target, target distance of Fresnel Lens', ambient humidity, amplifier gain and comparison voltage.
- The welding shall be made at 4mm above as per the recommendation for lead wire of sensor seat, and the welding should be completed in the shortest possible time.
- Do not touch the window by hand and the hard things directly.
- Strong shake and static should be avoided.
- This products are packed with the environmental protection material, and the sensors' surface has been covered specially with OHK anti-erode material, 100pcs per small package, 3000pcs per large package.